## Artize

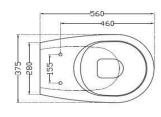
## SGS-WHT-41953BIUFSM


## SPECIFICATION DATA SHEET PRODUCT DETAILS Artize Manufacturer : Type: Wall Hung WC Colour: White Flush valves Regular, Dual & I Flush advantages Horizontal Material: Outlet Ceramic - Vitreous China Internal diameter of inlet hole dia. Ø 55 ± 3 mm Technical Details: External diameter of outlet hole dia. Ø 100 ± 5 mm

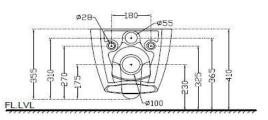




## TECHNICAL DRAWING







TOP VIEW

SIDE VIEW

BACK VIEW

Product Dimension	375x560x355 mm	FEATURES
Product Weight	21.2 kg	Rimless Bowl Design, Quick Release slim seat cover, Efficient Dual Flushing - 3/6  LPF, Anti Germ Glaze, Trap glaze
ACCESSORIES INCLUDED		
UF soft close slim seat cover		SGS-WHT-41103UF
Fixing kit		ZPS-WHT-FB10
ACCESSORIES EXCLUDED		
Rack bolt		ZPS-SNS-RB07
Concealed cistern		APC-WHT-5012500FS, APC-WHT-5012500FP
CERTIFICATION		

Compliance : EN 997 :2012+A1:2015 / MS 1522:2015.





DISCLAIMER: Our every effort has been made to ensure factual accuracy, the information presented subject to changes due to requirements in different sites, markets and/ or countries. All dimensions are in mm (Tolerance ± 5 MM). Jaquar reserves the right to make the necessary amendments at any time without prior notice.